"Use or Lose" Annual Leave



District Personnel Manual Bulletin No. 12-331

Effective Date Expiration Date Related DPM Chapters

September 28, 2017 January 31, 2018 12

Overview

This DPM bulletin serves as a reminder that District government employees may not carry over more than two hundred and forty (240) hours of annual leave past the end of the leave year, which is <u>January 06, 2018</u>. Employees are encouraged to use or donate their excess annual leave.

In this Bulletin

Annual Leave Limits	1
Withdrawal of Approved Annual Leave	
Withdrawal of Annual Leave Using PeopleSoft	
Withdrawal of Annual Leave Outside of PeopleSoft	
Timekeeper (or Equivalent) Support	
Restoring Forfeited Leave	
Donating Annual Leave	5
Authority for Leave	
Applicability	
Collective Bargaining Agreement	
Additional Information	

Annual Leave Limits

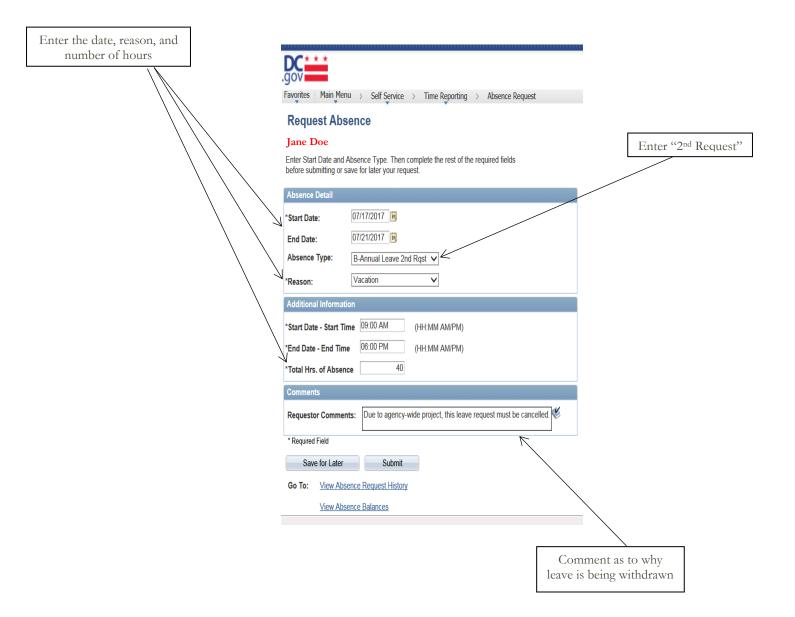
- 1. District government employees who are eligible to accrue annual leave can only carryover the maximum amount of two hundred and forty (240) hours of annual leave into the next leave year. Any annual leave to their credit in excess of the 240 hours (also referred to as "use or lose") will be forfeited (lost) at the end of the leave year.
- 2. Accordingly, employees with "use or lose" annual leave must schedule the use of such leave by submitting a leave request no later than December 9, 2017.

Withdrawal of Approved Annual Leave

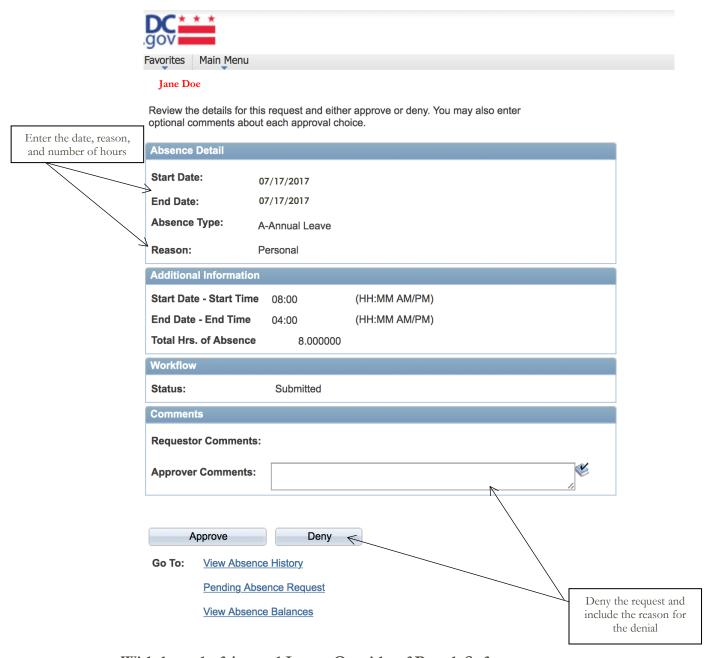
In certain situations, it may be necessary for a manager or supervisor to <u>cancel</u> an employee's <u>previously approved</u> annual leave request, due to the demands of the agency or office. To cancel an annual leave request, managers or supervisors can take one of the following actions (samples), as appropriate, based on the leave approval process established by the agency.

Withdrawal of Annual Leave Using PeopleSoft

1. Enter a "second (2nd) request" on the employee's "Absence Request" page in PeopleSoft. A manager or supervisor with leave approval authority must enter the date, reason for the request (i.e., personal, vacation, etc.), and number of hours exactly as entered on the employee's original annual leave request, as well as a comment indicating the reason the manager/supervisor is cancelling the annual leave (see screenshot below):




2. Complete the "Request Details" page in PeopleSoft. The manager or supervisor will receive a request to approve the "2nd request" he or she entered in step 1 (above). The manager or supervisor must then "deny" the leave request, noting the reason for the denial.



Withdrawal of Annual Leave Outside of PeopleSoft

Complete a revised D.C. Standard Form 71, Application for Leave (or equivalent form), if appropriate, disapproving the leave request. A manager or supervisor with leave approval authority must complete the Form 71 by entering the employee's name and office or unit, the date of the leave, the reason for the request (i.e., personal, vacation, etc.), and the number of hours exactly as it was entered on the original Form 71 initially submitted

by the employee. In the "Official Action on Application" section, the manager or supervisor must disapprove the leave (and provide the reason for the disapproval), sign and date the form (see screenshot below).

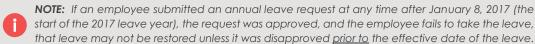


Timekeeper (or Equivalent) Support

Managers and supervisors can obtain additional guidance relating to recording time in PeopleSoft or completing the DCSF 71 (or a comparable form) from their agency timekeeper, Payroll Supervisor or Quality Assurance Liaison (or equivalent).

Restoring Forfeited Leave

- 1. Annual leave that would otherwise be forfeited (lost) may be restored for later use if the annual leave was:
 - a. Loss due to an administrative error,
 - b. Scheduled by December 9, 2017, approved in writing, and subsequently denied due to the demands of public business, or
 - c. Substituted for sick leave if an employee becomes sick while on scheduled annual leave (with supervisory approval).
- 2. Provisions on restoration can be found in § 1239 of Chapter 12 of the regulations, and are accessible on the DCHR website: Section 1239 of Chapter 12.



Donating Annual Leave

- Agencies should also remind employees that "use or lose" leave may be donated to the District government's Annual Leave Bank Program administered by the D.C. Department of Human Resources (DCHR). To avoid forfeiture of the leave, the donation to the Annual Leave Bank Program must be made prior to the end of the leave year.
- Employees may donate "use or lose" annual leave to the Annual Leave Bank Program by completing the DCSF No. ALB-01, "Application to Donate Annual Leave to the Leave Bank" form. The form must be submitted to the appropriate agency official not later than December 9, 2017. For convenience, employees may access the DCSF No. ALB-01 on the DCHR Intranet site at www.dcop.in.dc.gov by clicking the "Forms" link.
- For purposes of transferring and receiving annual leave bank hours, appropriate agency staff must prepare a "Prior Pay Period Adjustment Form" for submission to the Office of Pay and Retirement Services (OPRS) for the pay period ending December 9, 2017. The "Prior Pay Period Adjustment Form" can be accessed on the OPRS Intranet site at www.oprs.in.dc.gov by clicking the "Payroll Job Aid" link.



NOTE: As it relates to donating leave to the Annual Leave Bank, agency HRAs, employees and supervisors must be aware that leave adjustment forms must be submitted to OPRS no later than December 23, 2017 or the adjustment cannot be processed. Receipt of this form in OPRS later than December 23rd will result in the annual leave being taken from the leave donor in the new leave year, as opposed to being taken from the employees "use or lose" leave.

Authority for Leave

- 1. **Statutory Authority**: D.C. Official Code § 1-612.01 et. seq.
- **Regulatory Authority:** Section 1238 Annual Leave Maximum Accumulation; and Section 1239 – Annual Leave Restoration of Chapter 12 of the D.C. personnel regulations, Hours of Work, Legal Holidays and Leave.

Applicability

The provisions of this bulletin apply to those District government agencies which are subordinate to the Mayor's personnel authority. Other personnel authorities or independent agencies may adopt any or all of these procedures to provide guidance to employees under their respective jurisdictions.

Collective Bargaining Agreement

In the event of a conflict between any of the provisions of this E-DPM bulletin and any collective bargaining agreement (CBA), the provisions of the CBA shall control to the extent there is a difference.

Additional Information

Inquiries concerning the provisions of this E-DPM bulletin can be directed to the Policy and Compliance Administration, DCHR, at (202) 442-9700. Additional information on the Annual Leave Bank is available on DCHR's Internet site at www.dchr.dc.gov, by accessing E-DPM Instruction No. 12-41, Annual Leave Bank Administered by the D.C. Department of Human Resources, dated October 24, 2008, or by contacting DCHR's Benefits and Retirement Administration at (202) 442-9700.

Ventris C. Gibson

Director